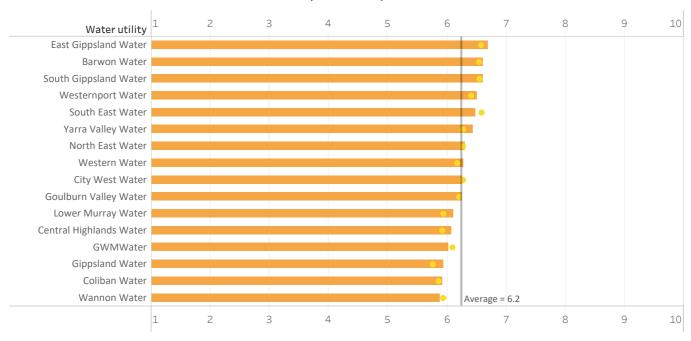
# Customers rate their water business

March 2020 to November 2020

### Value for money

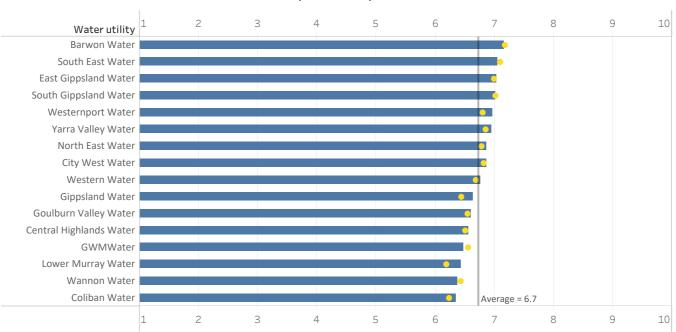
(score out of 10)



The yellow dots show November 2019 to August 2020 results. The bars show March 2020 to November 2020 results.

# Reputation in the community

(score out of 10)

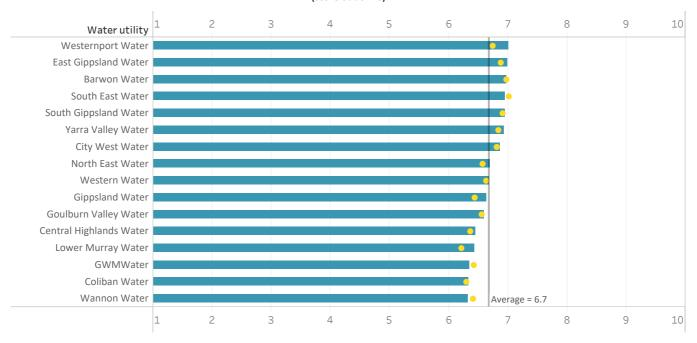


## Customers rate their water business

### March 2020 to November 2020

### **Level of trust**

(score out of 10)



The yellow dots show November 2019 to August 2020 results. The bars show March 2020 to November 2020 results.

### **Overall satisfaction**

(score out of 10)

